

Angela Llanas Libby Williams Annette Flavel





#### Macmillan Education Companies and representatives throughout the world

Teen Campers Student's Book and Workbook 3

First digital edition published September 2024 D. R. 2024 © Macmillan Educación, S. A. de C. V. Published by imprint Macmillan Education. Macmillan is a registered trademark.

The content of this work and all rights herein are covered by the Federal Copyright Law and the Federal Law for Protection of Industrial Property; therefore, this work cannot be photocopied, published, reproduced, distributed, sold, and/or transmitted, in whole or in part by any means, electronically, or physically, without prior written permission from the publisher or to create adapted works. Breach of this statement shall constitute a commerce infraction, a copyright infraction, and a felony.

Publishing Director: Tania Carreño King Publishing Manager: Claudia Arancio Design Manager: Cynthia Valdespino Commissioning Editors: Jacaranda Ruiz and Gabriela Velázquez Design Coordinators: Sahie García Development Editors: Fernanda Garduño Méndez, Lorena Rodríguez and Yadira Macías Picture Researchers: Cynthia Martínez and Jorge Martínez

#### Student's Book Credits

Design and illustration D.R. 2024 © Macmillan Educación, S. A. de C. V. Text D. R. 2024 © Angela Llanas, Libby Williams, and Annette Flavel

Design: Cynthia Valdespino, Sahie García, Erandi Alvarado, Alexis Tsuki, and Kely Rojas Illustration: Alejandro Herrerías Silva, Aydee González Martínez and Daniel Fortiz Cover design: Cynthia Valdespino and Sahie García Cover illustration: Wow! José Luis Santana and Getty Images The authors and publishers would like to thank the following for permission to reproduce the photographic material: © Adobe Stock, Getty Images and © iStockphoto

#### Workbook Credits

Design and illustration D.R. 2024 © Macmillan Educación, S. A. de C. V. Text D. R. 2024 © Angela Llanas, Libby Williams, and Annette Flavel

Design: Sahie García, Bruno De Gante, and Kely Rojas Illustration: Tikiliki-Ilustración Cover design: Cynthia Valdespino and Sahie García Cover illustration: Wow! José Luis Santana and Getty Images

Innovation and Digital Transformation Manager: Rubicelia Valencia Ortiz Digital Content Coordinator: Brenda Sofía Garrido Ocampo Digital Producer: Pablo Dávila Manzanilla

The authors and publishers would like to thank the following for permission to reproduce the photographic material: © Adobe Stock, Getty Images and © iStockphoto

CANIEM No. 3993

Digital ISBN: 978-607-2601-11-6

Macmillan Educación, S. A. de C. V. Insurgentes Sur 1457, Piso 25, Insurgentes Mixcoac, Alcaldía Benito Juárez, C.P. 03920, Ciudad de México, México. Tel: (55) 5482 2200 Toll free: (800) 614 7650 mx.elt@macmillaneducation.com www.macmillanenglish.com/mx

Scope and Sequence	e	4

## Student's Book

Starter Where in the World? Wrap-up Campers in Action: Cultural Diversity Review	. 16 . 17
Unit 1 Safety First	
Wrap-up	. 28
Campers in Action: Socio-Emotional	
Education	. 29
Review	. 30
Unit 2 Machines and Gadgets	. 31
Wrap-up	. 40
Campers in Action: Sustainable	
Development	41
Review	
	–
Unit 3 Buy and Return	. 43
Wrap-up	
Campers in Action: Health and	
Well-Being	53
Review	
Unit 4 Education for All	55
Wrap-up	
Campers in Action: Cultural Diversity	
Review	
	. 50

Language Reference	67
Vocabulary Strategies	70


## Workbook

Starter Where in the World?	76
Unit 1 Safety First	80
Unit 2 Machines and Gadgets	
Unit 3 Buy and Return	88
Unit 4 Education for all	

0

# **o** Scope and Sequence

Unit	Vocabulary	Grammar	Pronunciation	Wrap-Up	Campers in Action
Starter Where in the World? Pages 7-18	bow, chopsticks, fork, hug, knife, marshmallows, shake hands, snails, spoon	When I got there, the band was playing great music. We were eating marshmallows when Xochitl arrived. We were dancing when it started raining heavily. His grandparents live there.	/t/as in <i>tower</i> and <i>th</i> /ð/as in <i>there</i>	Compare the cultures of two countries in a chart.	Cultural Diversity: A text comparing the Egyptian culture with your own
<b>U1</b> Safety First Pages 19-30	earthquake, erupting volcano, evacuate, first-aid kit, flood, forest fire, hurricane, landslide, storm	Campers should stay in their cabins. They should close the windows and doors. They should not lock the doors. You shouldn't stay outside.	/ʊ/ as in <i>should</i> and /u/ as in <i>you</i>	Create a safety poster for a natural disaster.	Socio-Emotional Education: Recommendations to calm down in case of a natural phenomenon
U2 Machines and Gadgets Pages 31-42	batteries, charger cable, dimmer switch, gadgets, light bulbs, plug, power strip, wall socket, wind turbine	Let me look for it. Plug the charger in there. Set up your computer on this table. Turn off your computer. Turn it on. I'm looking forward to using my new watch.	/k / as in <i>technology</i> and /tʃ/ as in <i>charger</i>	Create an infographic showing how a gadget or a machine works.	Sustainable Development: A diagram of an invention to help the environment
U3 Buy and Return Pages 43-54	broken, cash, clerk, concert tickets, exchange, instant camera, receipt, refund, torn	There are enough players. All of them are good enough to win the league. The chest protectors aren't big enough. The bats are too heavy.	Want to and want a	Make a complaint about a product.	Health and Well-Being: A poster complaining about a harmful product
U4 Education for All Pages 55-66	deaf, disabilities, equal, hearing aid, lips, ramp, short- sighted, sign language, wheelchair	I have invited Jason Brooks. I've read one. I haven't read any. He has arrived. He's made some documentaries. The talk hasn't started.	Word stress in two-syllable past participles (written, started, finished)	Participate in a round table.	Cultural Diversity: A poster of a perfect classroom





# WHERE IN THE WORLD?



#### CAMPERS IN ACTION

#### Answer as a class:

- What different cultures do you know something about? How did you learn about them?
- Do you think it is important to know about other cultures? Why?
- Do you know people from other cultures? Where are they from?

# **STARTER**

S



**1.** Listen and repeat.

**b** Lesson 1



2. Match the words to the pictures in Activity 1.



**3.** Point to a picture. Then say the word and spell it.



b) When Koreans meet, they \_\_

their heads a little.

c) I will try to eat with \_\_\_\_\_

I want to practice the correct way to eat Japanese food.

d) Every time they meet, the US President and the Canadian Prime Minister

as a way to say hello.

#### 6. Read the definitions. Write the words.

- a) Holding your arms around a person when greeting or to express affection:
- b) A type of soft candy you can roast at a campfire: \_\_\_\_
- c) Instrument to cut food into pieces when you're eating: \_
- d) Animals that move very slowly. Some cultures consider them delicious:
- e) A metal or plastic object with three or four sharp points used for eating: \_

7. Talk about your culture and the cultures from Activity 4.





Starter Where in the World?

**b** Lesson 2

04 1. Look at the picture. What is the conversation about? Listen and check if you were right.



#### TARGET BOX

When I got there, the band was playing great music. We were eating marshmallows when Xochitl arrived. We were dancing when it started raining heavily. His grandparents live there.

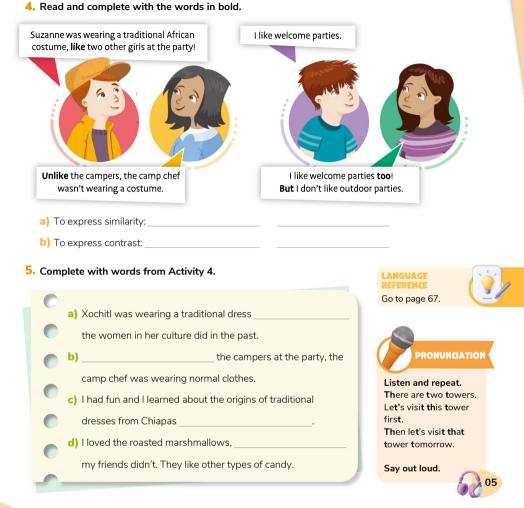
#### Read the Target Box and answer about the past simple and the past continuous.

- a) Which sentences include long actions in the past interrupted by a short one? Underline them.
- b) What tense do we use in the long action?
- c) What tense do we use in the interrupting short action?
- d) Do we use a comma when we begin with the short action or with the long one?
- e) Is the last sentence in present or in past? \_\_\_\_

#### **3.** Underline the correct option.

- a) I was choosing / chose my costume when Alex texted / texts me.
- b) When Ben was seeing / saw Xochitl, she was talked / talking to Howi.
- c) The campers have / had a great party last night.
- d) We were sitting by the fire when the music started / was starting.
- e) Howi was buying / bought his costume in Oklahoma.
- f) Xochitl comes / was coming from Mexico.

L2



6. Think of a party you attended. Compare it to the Campers' party.

We had a party outside, like the Campers.





#### vvriting

Lesson 3

1. Read and complete the notes.



Before the Second World War, most Japanese families were living in rural areas. They lived in traditional Japanese houses, generation after generation under the same roof. Houses were made of wood supported by wooden pillars. That all changed after the war. A lot of people who were working in the country moved into the cities.

People in the city don't live in traditional Japanese houses now. They live in concrete apartment blocks.

In the past Japanese people wore kimonos. They still do, but only for ceremonial occasions. Nowadays, Japanese people wear Western-style clothes most of the time.

And what about food? When they were living in the country, Japanese people ate only traditional Japanese food with their chopsticks: rice with meat or fish and pickled vegetables. Now they eat Westernstyle food too, including fast food like hamburgers!



The Chinese eat with chopsticks like the Japanese. They were eating noodles in China 4,000 years ago! Unlike people in Japan, the Chinese don't eat a lot of Western-style food now. Their favorite dishes today are sweet and sour pork, spring rolls, and Chinese dumplings.

There is an interesting history behind Chinese housing. In the past, all Chinese houses followed the ideas of Feng Shui. For this reason, houses faced south for better light. They had slanting roofs, so that evil spirits would fall off them and couldn't enter. All Feng Shui houses had red doors because red is a lucky color in China!

Today, of course, a lot of people live in large apartment buildings.

People don't wear the same clothes they wore in the past. The typical Chinese clothing of the past for men and women was the *hanfu*. Nowadays, the Chinese wear mostly Western-style clothing.

	Housing	Clothes	Food
Similar			
Different			

-

2. Write similarities between Japan and China today and in the past. Try using *like* and *too*.

0	V	
	٢	a) In the past, Chinese people lived in traditional houses, like Japanese people
2	1	b)
0	۲	c)
۵	9	

- 3. Write differences between Japan and China today and in the past. Try using *unlike* and *but*.
  - a) Japanese people don't live in traditional Japanese houses in the city, unlike

	people in the country	
b)		
c)		
d)		

 Write one similarity and one difference between China or Japan and your culture today or in the past.

a)		
b)	<u>.</u>	



5. Compare your country with Japan and China.



Lesson 4

**1.** Read and circle the proper nouns (beginning with capital letters). Then answer.

I think the text is about

#### 2. Read carefully and look for the meaning of new words in a dictionary.



Bonjour! Oh! Don't worry. I'm not writing this vacation blog in French, but I just flew back from Paris. We had a great vacation. I was traveling through Europe with my family. It was great! We started and ended the trip in France, right in

Paris.

By the way, while we were climbing the Eiffel Tower, I suddenly saw Phil Steele. Phil goes to my school. Who knew he was going to Europe for the summer vacation, too? Anyway, we went up the Eiffel Tower together. You can see all of Paris from up there. That's what they say. But we couldn't. When we got there, it was raining!

France is a funny place. Friends kiss you on both cheeks to say hello! That gave me quite a shock! Most of the food is delicious, but they eat snails and frog legs too! Snails aren't too bad, but I really don't like the thought of frog legs! I noticed my brother was spitting them out like I was! Unlike people in France, the Germans don't eat gastropods (my dad says that's what a snail is) or amphibians, but they eat uncooked meat, completely raw! Yuck! I just loved the spaghetti and pizzas in Italy, though!

The Germans don't kiss you on both cheeks like the French do. They just shake hands. And they say *ciao* in Italy when they mean either *hi* or *goodbye*. I found that a bit confusing! And guess what? The English constantly say *sorry*. When they couldn't hear what I said, they said *sorry*? And when someone was walking along the street in London and I bumped into him, he said *sorry* too; and I bumped into him, he didn't bump into me! Weird!

NEXT

It's dinner time! I'll continue this blog tomorrow. *Au revoir!* (That's *bye for now!* in French).

Posted by: BloggerClau



Starter	Where in the World?	

True

False

Some people here kiss to greet each other like in France.

Read and underline True or False.
a) The blogger was in Europe alone.



**VOCABULARY STRATEGIES** Go to page 70.



Yes, but unlike the French, they don't kiss each other on both cheeks.

# WRAP-UP

Task: Compare the cultures of two countries in a chart.

**Step 1** Choose two countries. Research their culture in the past and the present. Complete the notes.

Aspects	Country:	Country:
Ways of greeting		
Housing		
Food		
Clothes		
Extra information		

**Step 2** Make a final version of your chart on a large sheet of paper. Follow the checklist to complete your work.

	Ma	ke	sure	you:
--	----	----	------	------

illustrate your chart with pictures to help show the cultural points on the chart.

check that the information is correct and that you understand it.

make your chart clear and check your spelling with a dictionary.



**Step 3** Get together with another group and talk about your charts. Ask them about the cultures in the countries they researched.

**CAMPERS IN ACTION** 

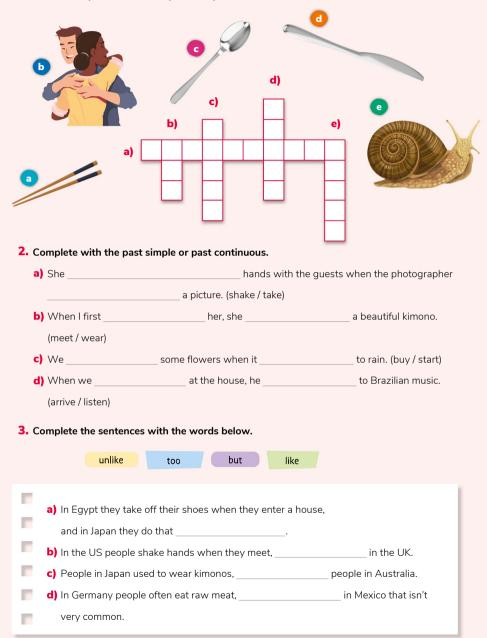
#### 〇 版 份 分 分 か Discovering Other Cultures

1. Read. Then write down what you learned and liked about Egypt.



## REVIEW

1. Look at the pictures and complete the puzzle.







Starter Where in the World? Vocabulary and Grammar Reading Writing	76 77
Speaking	
Unit 1 Safety First	80
Vocabulary and Grammar	
Reading	81
Writing	82
Speaking	83
Unit 2 Machines and Gadgets	
Vocabulary and Grammar	
Reading	
Writing	
Speaking	87
Unit 3 Buy and Return	QQ
Vocabulary and Grammar	
Reading	
Writing	
Speaking	
-F3	
Unit 4 Education for All	92
Vocabulary and Grammar	
Reading	
Writing	94
Speaking	95
Self-Assessment	96

#### **1.** Circle the word that does not belong in the group.

- a) knife / fork / snail
- b) hug someone / write to someone / shake hands
- c) chopsticks / marshmallows / chocolate

#### 2. Complete with the words below.



#### 3. Look at the pictures and write sentences using past simple and past continuous.



a) I was walking along the street when a





car splashed me

c)



d)

b)

1. Read the title and look at the pictures. Then check (V) the correct celebration.





b) Christmas



2. Read the text and answer the questions.



# The Last Night of the Year\*

It's great fun in Rio at the end of the year. I found that out when a group of us went there last year. Of course, Rio is in the southern hemisphere, so it's quite warm at that time of year. We all dressed in white. Brazilians think that the color white brings good luck and peace. Anyway, we all dressed in white like everybody else in Rio and went down to the beach. That's where the party began. There was a wonderful firework display a little before midnight. Everybody had flowers with

them. We did too. We all jumped into the ocean when the bells were ringing out and when the clocks were striking midnight. The custom is that you have to jump over seven waves and make a wish every time you jump. Brazilians also throw white flowers into the sea to ask for protection and peace. The belief is that the goddess of the ocean will make your wishes come true. I can't tell you what my wishes were! But I can tell you they are coming true!

- a) Why was the weather warm?
- b) What is special about the color white for Brazilians?
- c) What time did the celebrations begin?
- d) Is this a custom you would enjoy participating in? Why? \_\_\_\_\_

**1.** Read the text on Page 77 again and complete.

	A Brazilian tradition: Wave jumping in Rio 🛛 🦵 🍼 🥣
When does this happen?	
What do people do?	
What do people believe?	

2. Complete the table with a tradition from your culture.

Name of tradition:	
When does this happen?	
What do people do?	
What do people believe?	

3. Write about a time when you participated in that tradition.

•	
•	
•	
•	
-	and a set a set

#### 1. Look at the pictures and find three ways of greeting people. Name them.



2. Mention the traditions in Activity 1, and say whether they happen where you live.



3. Talk about your favorite traditions from your own culture.